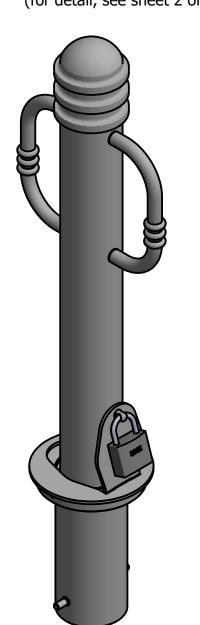


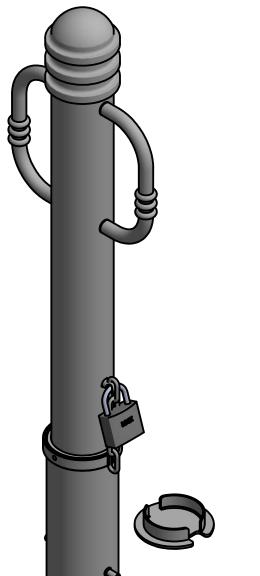
Removable Receiver with Lid (for detail, see sheet 2 of 6)

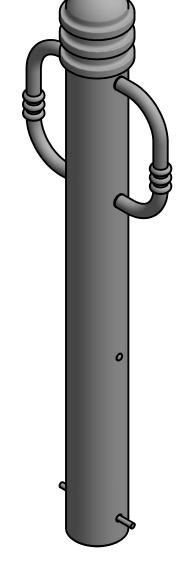
Removable Receiver with Chain (for detail, see sheet 3 of 6) Fixed Embedded Mount (for detail, see sheet 4 of 6)

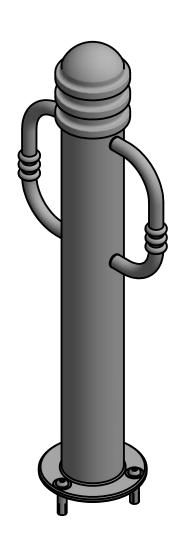
Flanged
Surface
Mount
(for detail, see sheet 5 of 6)

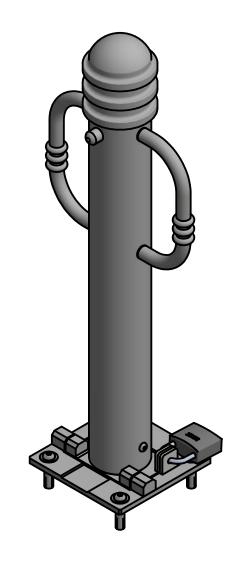
Fold Down
Mount
(for detail, see sheet 6 of 6)











## General Description:

The R-7903 Bike Bollard offers versatile design and functionality. Bike-locking arms are bolted internally to ensure secure storage for cyclists. Locking arms can also be used to assist in removal and transport for removable applications. R-7903 Bike Bollards are made from carbon steel with welded annular rings-and powder coated in 1 of 6 custom colors. Select from a range of mounting options: bolt-down flange, in-ground embed, fold-down and removable mountings.

For more information on bollard post installation, please visit: <a href="https://www.reliance-foundry.com/bollard/installlation-bollards">www.reliance-foundry.com/bollard/installlation-bollards</a>

## Specifications:

Height: 36" ( Above Grade )

Base Diameter: 4 3/8"

Weight: 38 lbs ( Bollard Post Full Length )

Material: Steel Body w/ 316 Stainless Steel Bike Arms

## **Bollard Body Finish Options:**

 Polyester Powdercoated
 See Reliance Foundry's standard color options at www.reliance-foundry.com/bollard/colors-bollards

## Bike Arm Finish Options:

O R-7903 Bike Arms Polyester Powdercoated

O R-7903-RSA Bike Arms Without Powdercoating

5 Available Mounting Options



Unit 207, 6450 - 148 Street, Surrey, BC V3S 7G7, Canada 1-888-735-5680 info@reliance-foundry.com www.reliance-foundry.com

TITLE

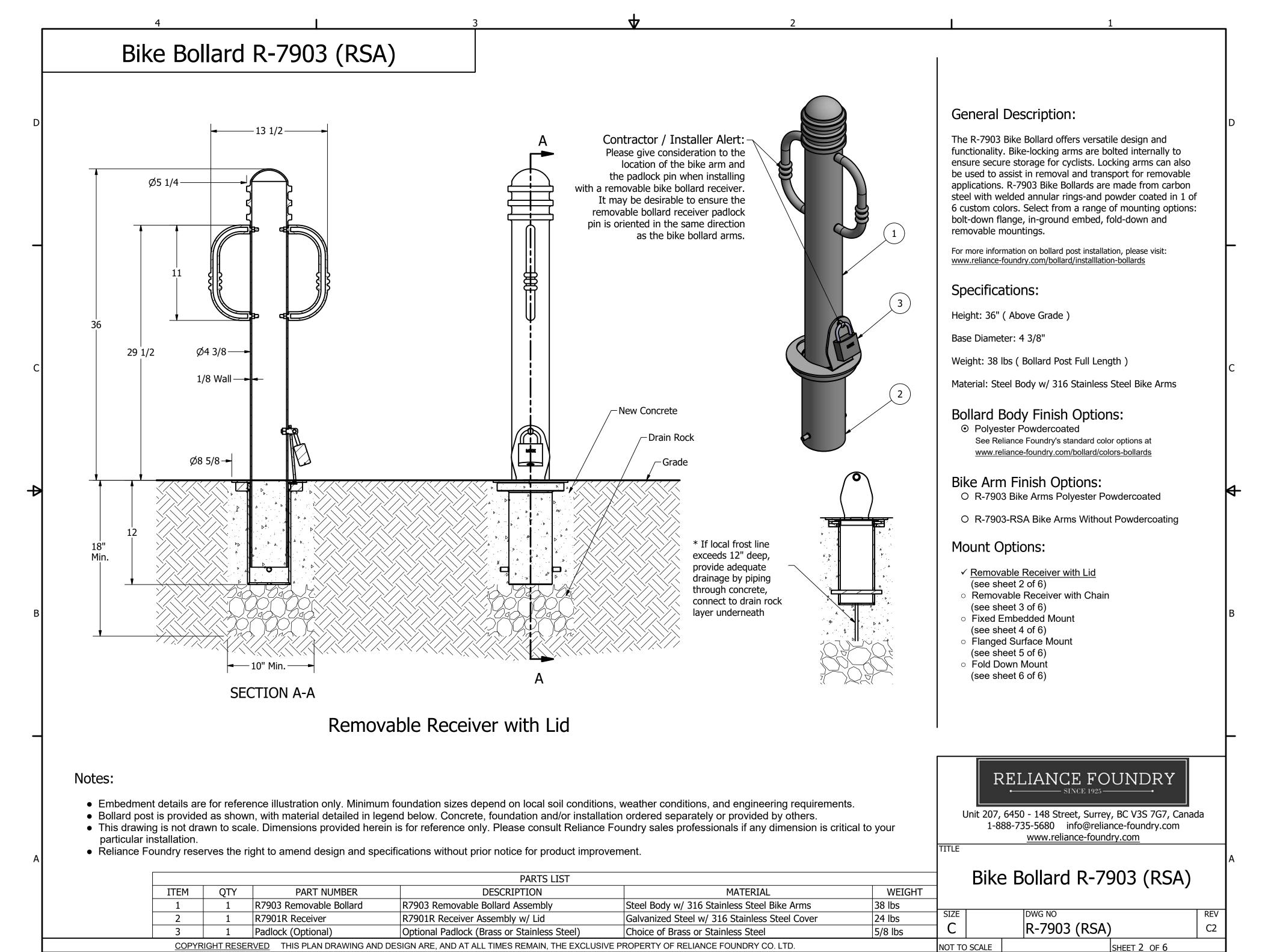
Bike Bollard R-7903 (RSA)

| DWG NO | REV | C2 | NOT TO SCALE | SHEET 1 OF 6

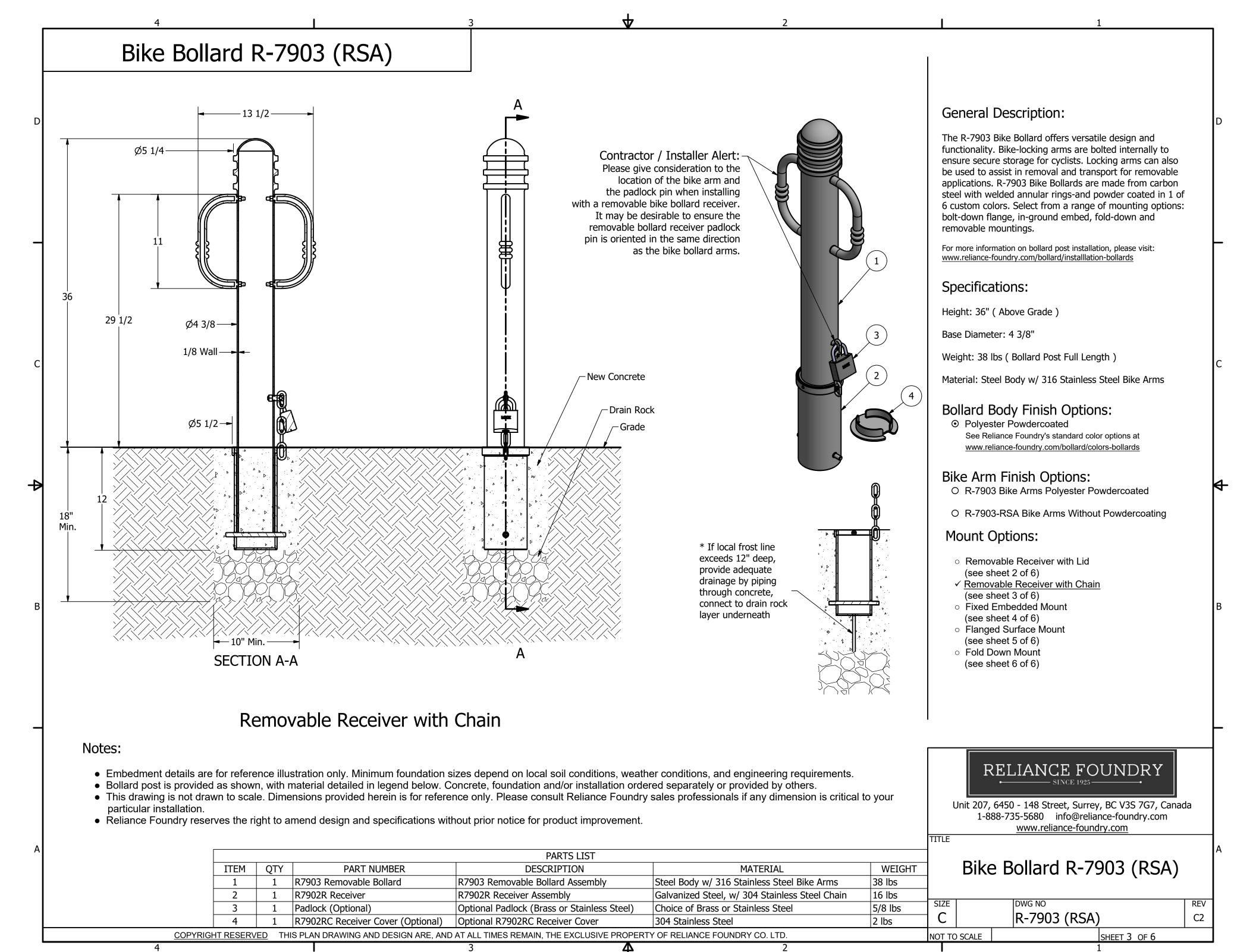
COPYRIGHT RESERVED THIS PLAN DRAWING AND DESIGN ARE, AND AT ALL TIMES REMAIN, THE EXCLUSIVE PROPERTY OF RELIANCE FOUNDRY CO. LTD.

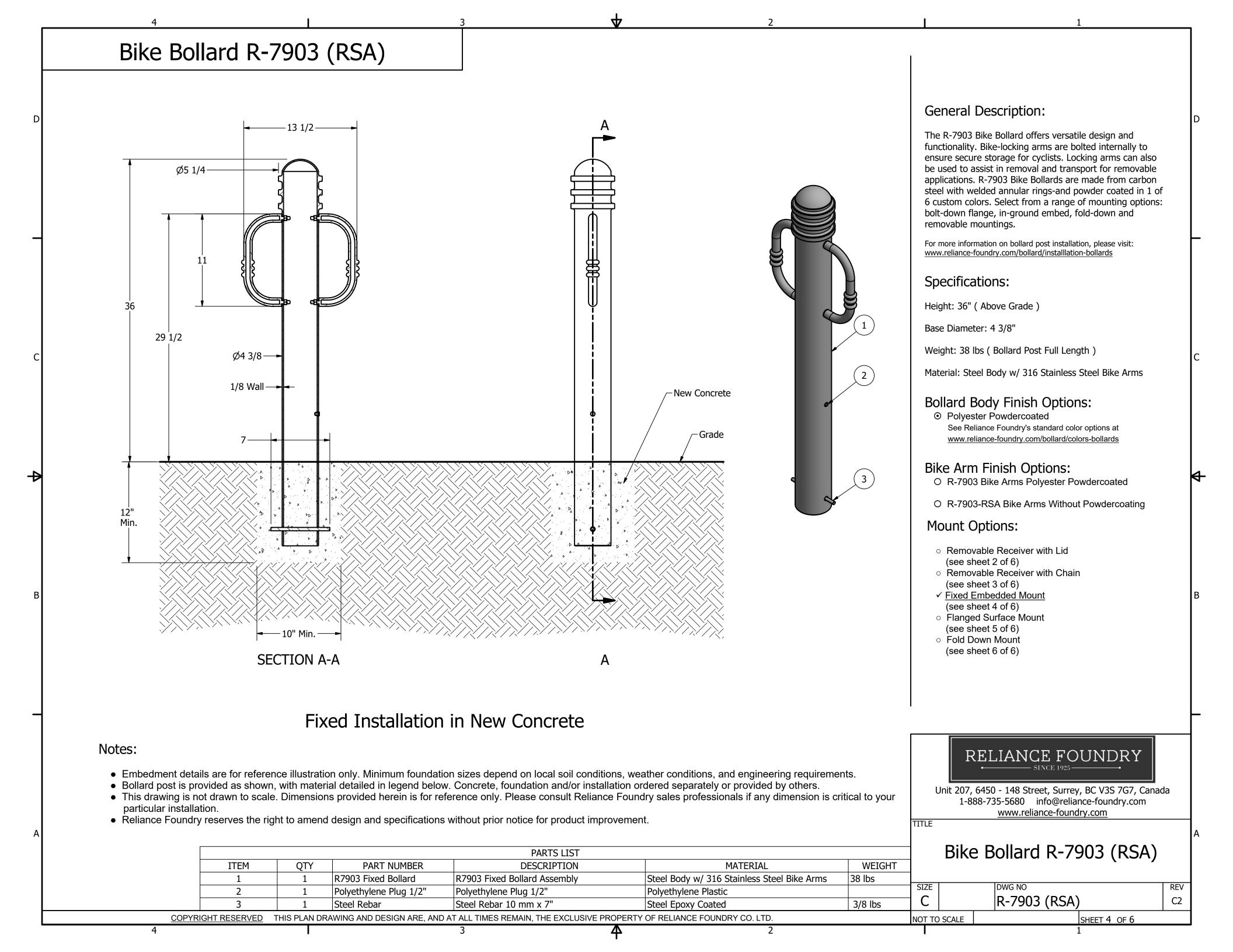
3

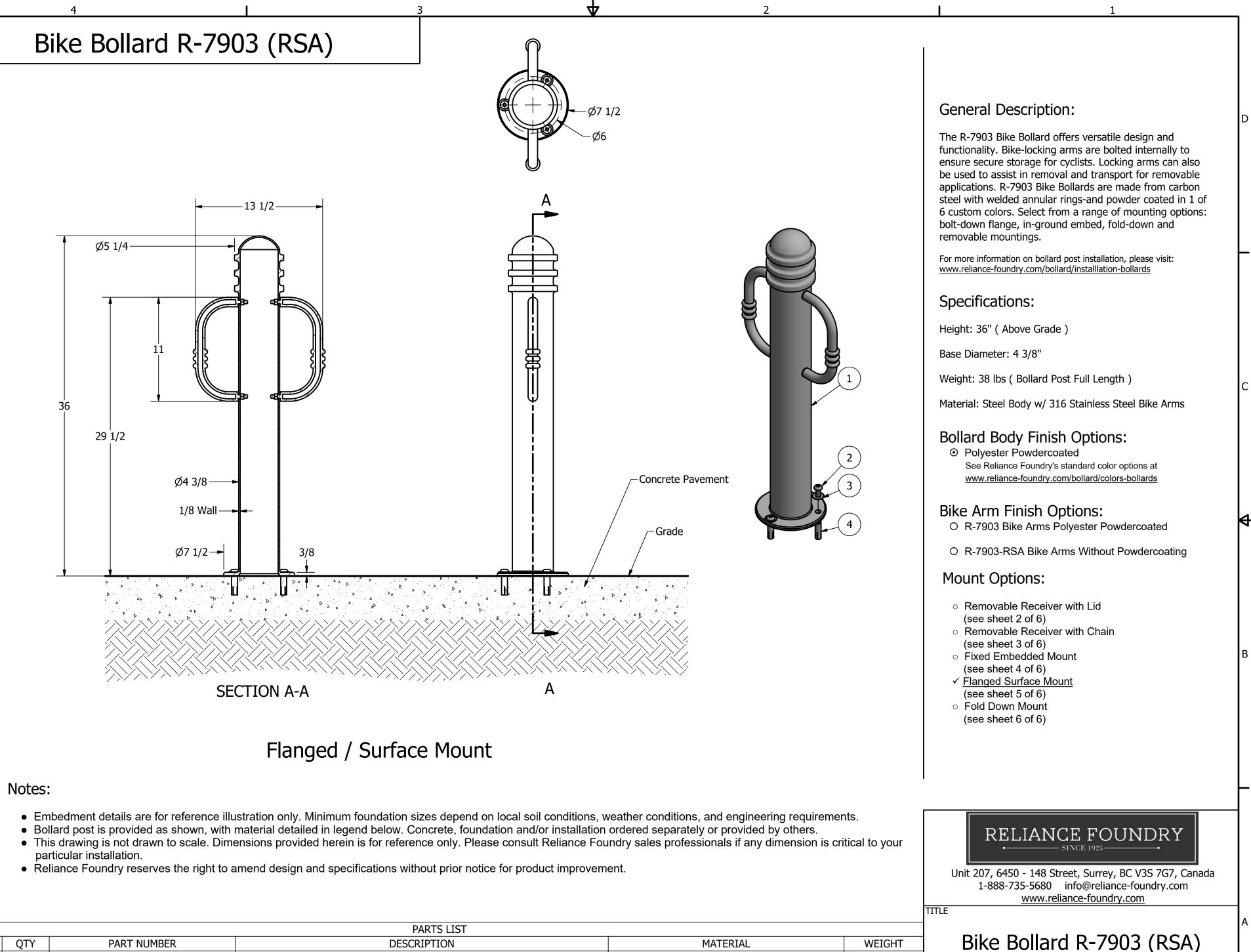
1 1



4 2 1







ITEM R7903 Flanged Bollard R7903 Flanged Bollard Assembly Steel Body w/ 316 Stainless Steel Bike Arms 37 lbs 1 Button Head Bolt 1/2" x 1 1/4" Hexagon Socket Button Head Cap Bolt 1/2" x 1 1/4" - requires 5/16" hex key Stainless Steel 2 3 1/8 lbs DWG NO 3 Stainless Steel Washer 1/2" Stainless Steel Washer 1/2" OD 1 1/4" Thick .05" Stainless Steel R-7903 (RSA) C2 Drop-in Concrete Insert 1/2" Steel Plated 4 Drop-in Concrete Insert 1/2" - requires 5/8" x 2" hole (dia. x depth) 1/8 lbs THIS PLAN DRAWING AND DESIGN ARE, AND AT ALL TIMES REMAIN, THE EXCLUSIVE PROPERTY OF RELIANCE FOUNDRY CO. LTD. COPYRIGHT RESERVED NOT TO SCALE SHEET 5 OF 6

